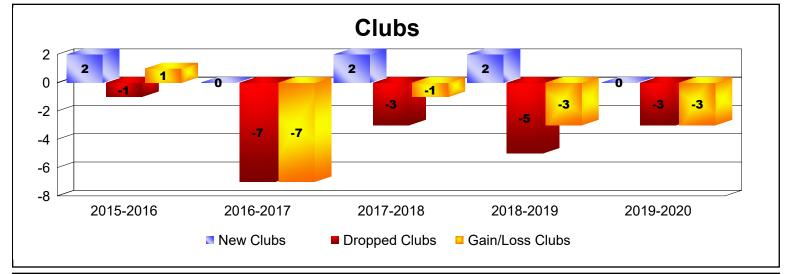
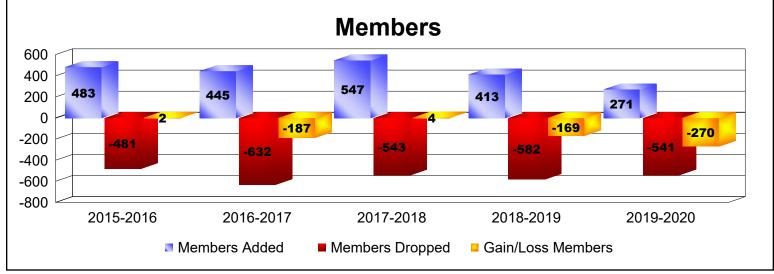
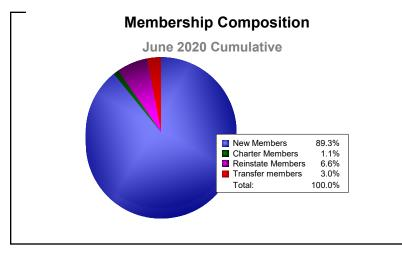
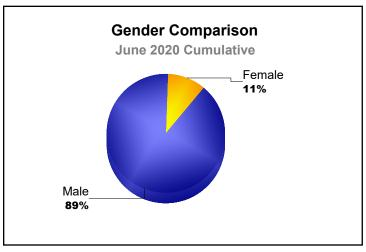
District 356 F
As of June 2020 Cumulative

Year	New Clubs	Dropped Clubs	Gain/ Loss Clubs	New Members	Charter Members	Reinstate Members	Transfer Members	Total Member Added	Total Members Dropped	Gain/ Loss Members
2015-2016	2	-1	1	423	41	13	6	483	-481	2
2016-2017	0	-7	-7	424	6	15	0	445	-632	-187
2017-2018	2	-3	-1	465	52	24	6	547	-543	4
2018-2019	2	-5	-3	355	44	11	3	413	-582	-169
2019-2020	0	-3	-3	242	3	18	8	271	-541	-270
Average	1	-4	-3	382	29	16	5	432	-556	-124









MBR0065 Page 1 of 1 7/7/2020 3:45:26AM